





EVOCA S.p.A. Via Roma, 24 | 24030 Valbrembo (BG), Italia | Tel. +39 035 606 111 **necta.evocagroup.com**



BARISTA 500 TOUCH

Taste, Trust and Touch: defining the art of brewing





Taste, Trust and Touch: defining the art of brewing

Necta best-selling, digitally advanced machine – an innovative solution that sets the standard for cutting-edge reliability.



Distinctive product attributes

The broadest range on the market

• Available in several configurations —from Espresso to Full Instant or Espresso with Leaf Tea- offering operators the flexibility to choose the ideal setup for any location.

Engaging user experience

- A 13.3" fully customizable user interface improves product attractivity and simplifies the purchasing process.
- Backlit customizable photographic panels designed for impactful communication and increased engagement.

Digital native

- Integrated connectivity enabling native cloud services to allow remote rebooting and support daily work operations.
- Simple and intuitive programming menu standardized across the entire product range.

Barista wide values

Guaranteed performance

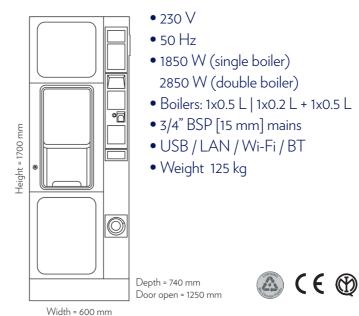
- Proven reliability widely recognized worldwide, making Necta a trusted choice for quality-driven operators.
- Exceptional in-cup quality from our patented Z4000 brewer, available in different versions, to meet everyone's tastes.

Sustainable excellence

- Designed with bio-circular plastics, up to 96% recyclable components and 100% recyclable packaging.
- Sets the standard in the Autocoffee segment with up to A+ rating per EVA-EMP protocol.
- Industry-leading ESG credentials showcase Evoca's sustainability leadership.



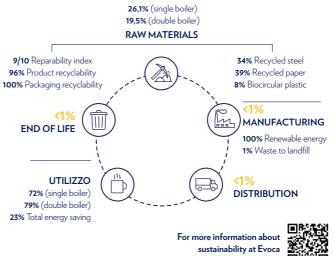
Technical data & dimensions



Product carbon footprint scorecard

Carbon footprint

- Per annum: 244kgCO2eg (single boiler) | 325kgCO2eg (double boiler)
- Cradle to cradle: 3,167 kgCO2eq (single boiler) | 4,231 kgCO2eq (double boiler)



enjoy your moment

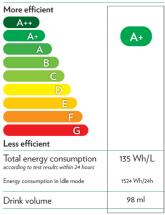
Specifications

- Layout: ES, 2ES
- 13.3" industrial full HD Touch-screen
- Z4000 coffee brewer
- Cups capacity: 500 (single cup) | 750 (Multicup)
- Coffee beans capacity: 3 kg
- \bullet Mixer and motor doser with variable speed 24 V
- Up to 5 soluble canisters
- Self adjusting blades (optional)

Energy efficiency (A+/A) rated

Single boiler

ENERGY CONSUMPTION



Double boiler

ENERGY CONSUMPTION

More efficient	
A++	
A+	
A	
В	
C	
D	
E	
F	
G	
Less efficient	
Total energy consumption according to test results within 24 hours	178 Wh/L
Energy consumption in Idle mode	2431 Wh/24h
Drink volume	98 ml